Princeton Economic Development Authority

Pulse of Princeton Survey Results April 21, 2022 REVISED May 6, 2022

MAIN THEMES

- Tourism
- Manufacturing and Industrial
- Retail, Restaurants and Service Industries
- Transportation
- Housing
- Age-Friendly
- Private and Public Sector Relations





Pulse of Princeton 2022

The Economic Development Authority (EDA) of the City of Princeton requests your feedback for the city's EDA Strategic Plan. Please return the survey to City Hall at 795 2nd Street North

How do you identify yourself to	What is your favorite part of Princeton,		
Princeton, Minnesota?	Minnesoca?		
(Select 1 option)	(Select all that apply)		
Ilive within the City of Frinceton (non townships) Ilive within the Princeton ISO #477 School District Ilwork for a Princeton School Area Business Iamra visitor Other (specify)	Restaurants School District Retail Shopping Parks/Recreation Community Employment I lousing Neighborhood Other (specify)		
Which of the following areas should			
Which of the following areas should the city invest time and resources? (Select up to 3 answers) Townsm	Age Under 18		
the city invest time and resources? (Select up to 3 answers) Tourism Vanufacturing / Industrial	Under 18 19-23		
the city invest time and resources? (Select up to 3 answers) Tourism Vanufacturing / Industrial Betall, Bestaurants /	Under 18 19-23 30-36		
the city invest time and resources? (Select up to 3 answers) Tourism Vanufacturing / Industrial Hetail, Regaurants / Services Industries	Under 18 19-23 90-38 90-54		
the city invest time and resources? (Select up to 3 answers) Tourism Vanufacturing / Industrial Hetail, Bestaurants / Services Industries Housing	Under 18 19-29 90-39 90-59 60-69		
the city invest time and resources? (Select up to 3 answers) Tourism Vanufacturing / Industrial Betail, Bestaurants / Services Industries Housing Age-Friendly	Under 18 19-23 30-36 50-59 60-69 70-79		
the city invest time and resources? (Select up to 3 answers) Tourism Vanufacturing / Industrial Betail, Bestaurants / Services Industries Housing Age-Friendly Privace / Public Sector Relations	Under 18 19-29 90-39 90-59 60-69		
the city invest time and resources? (Select up to 3 answers) Tourism Vanufacturing / Industrial Betail, Bestaurants / Services Industries Housing Age-Friendly	Under 18 19-23 30-36 50-59 60-69 70-79		



SURVEY MARKETING

- City of Princeton Website
- Facebook Community Groups
- Community Groups
- Posters around town including library
- City Hall and Princeton Chamber
- Electronic community sign
- HR Listservs



SURVEY DEMOGRAPHICS

73
70
3 City of PRINCET N

SURVEY DEMOGRAPHICS

		Sum of Survey	
How do you identify yourself?	•	Count	
I am a visitor			17
I live within the Princeton ISD#477 School District			144
I live within the the City of Princeton (non-township	s)		128
I work for a Princeton area business			86
Other (please specify)			27
Grand Total			402

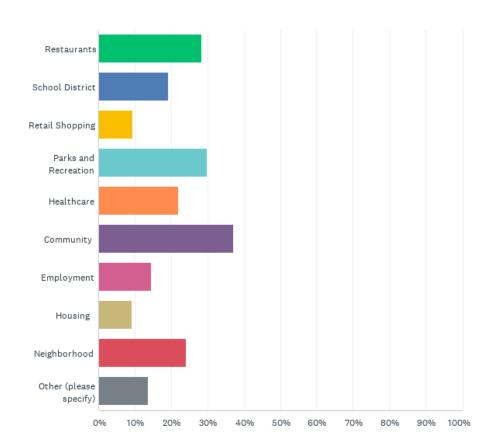


SURVEY COMMENT ASSUMPTIONS

- Airport comments = Transportation
- All community comments (children, elderly, etc) = Age-Friendly
- Recreation comments = Tourism

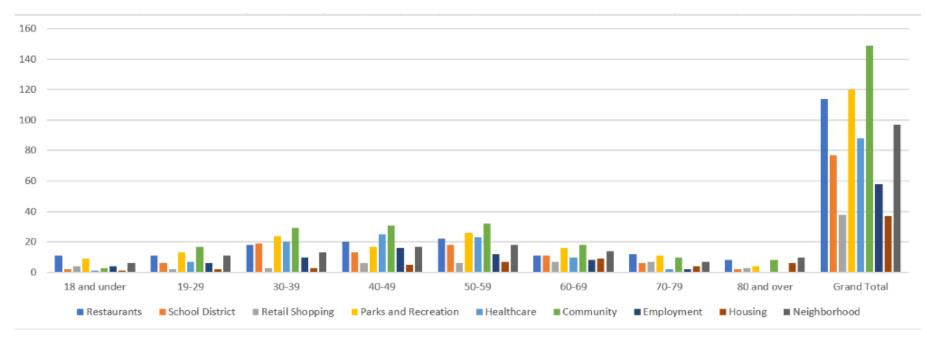


Q1 What is your favorite part of Princeton, Minnesota? (Select all that apply)



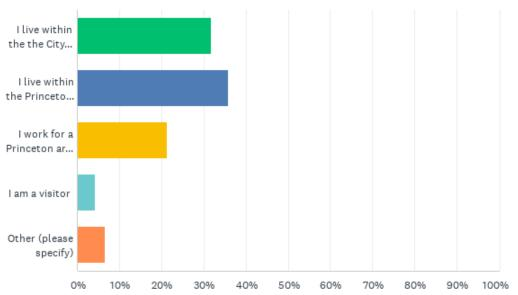


FAVORITE PRINCETON BY AGE



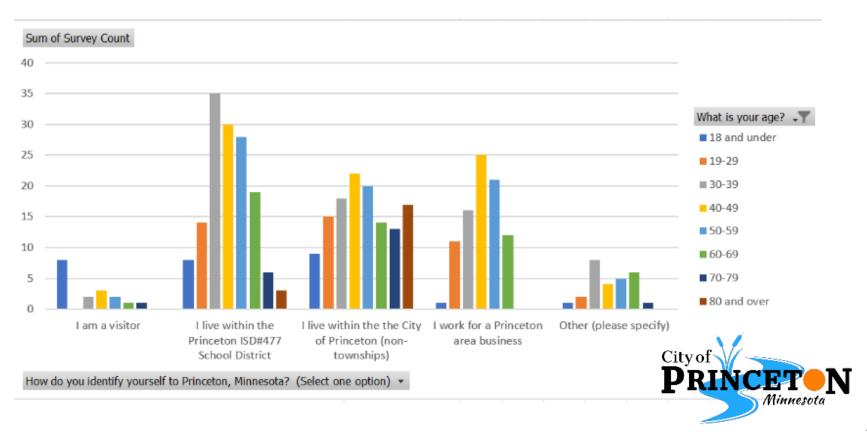


Q2 How do you identify yourself to Princeton, Minnesota? (Select one option)

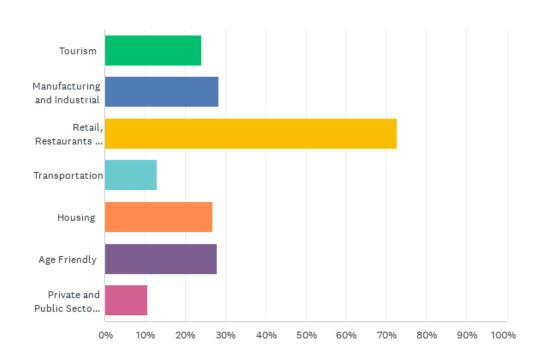




IDENTIFY IN PRINCETON BY AGE

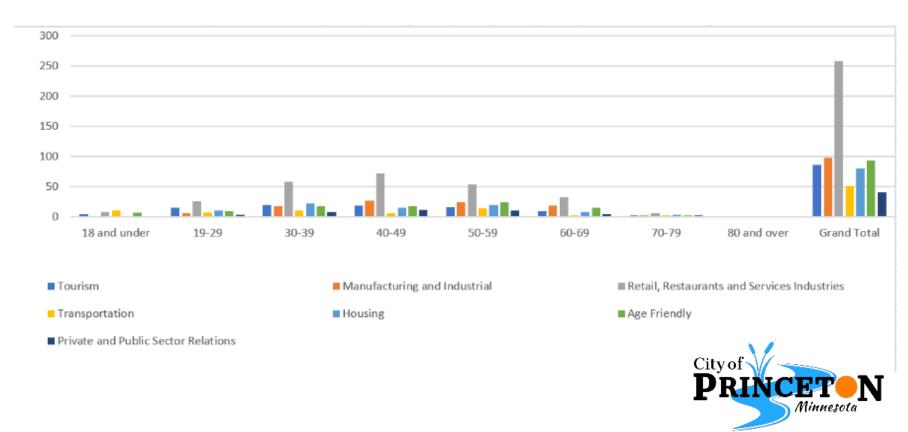


Q3 Which of the following areas should the city invest time and resources? (Select up to 3 answers)

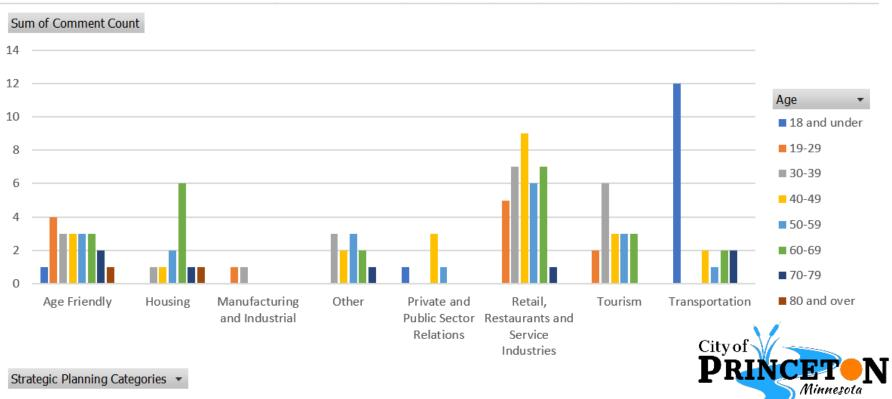




INVEST IN PRINCETON BY AGE



COMMENTS BY CATEGORY BY AGE



PULSE OF PRINCETON SURVEY THEMES

- 1. Invest in a variety of retail, restaurants and services for both residents and visitors.
- 2. Invest in park and recreation for both residents and tourists.
- 3. Invest in more age-friendly activities for children and their families.
- 4. Invest in age-friendly housing and services for the elderly.
- 5. Invest in quality of neighborhood infrastructure like sidewalks and lighting.

PULSE OF PRINCETON TIMELINE

- Jan-Mar 2022 Survey Open and Closed
- April 2022 EDA Meeting Survey Results Presented
- April May 2022 EDA Members Review Survey
 Results and Develop Smart Goals for June 2022 EDA
 Meeting
- June 2022 EDA Meeting Discuss Smart Goals
- August 2022 EDA Meeting Discuss Smart Goals

City of



